



It's Fun Growing Roses in the South The Selection and Care of Roses

Philip Paul, Past President and Consulting Rosarian Vice Director Deep South District

Roses are Everywhere!

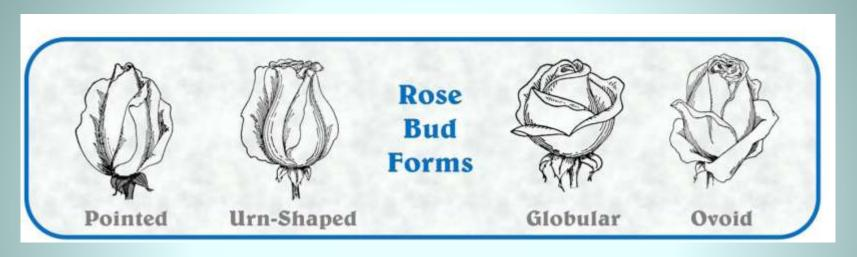


Agenda

- Types of Popular Roses
- Selecting the Right Rose
 - New Roses
 - Older Proven Roses
- Caring for Roses
 - Site Selection
 - Planting
 - Water & Mulch
 - Soil Tests
 - Fertilization
 - Protecting / Spraying / Diseases
 - Enjoying

© 2008-2015 Philip Paul

Rose Forms





Types of Popular Roses

- Hybrid Tea (HT)
 - Single Bloom
 - High Centers & Long Stems
 - Most Popular
 - **30 to 50 Pedals**
 - Started in 1945 With Peace Rose
- **Grandifloras**
 - Single or Cluster Bloom
 - Created for Queen Elizabeth in 1954
 - Combination of HT & Floribunda





Types of Popular Roses



Europeana 1964

- Floribundas
 - Single or Cluster Bloom
 - Long Lasting in the Garden
 - Continual Bloomer
 - Very Hardy
- Climbing Roses
- Old Garden Roses
 - Created before 1867
- Polyanthas (Petite Roses)
 - Of 500 since 1875 only 50 left
- Miniatures & Minifloras

Types of Popular Roses

- Classic & Modern Shrubs
 - Hybrids of various species
 - Usually Cluster Bloomers
- Special Shrub Classes
 - David Austin EnglishRoses
 - Reminiscent of Old Roses
 - Fragrant
 - Disease Resistant
 - Repeats Well
 - Very English







Test Rose Evaluation Criteria


- Vigor
- Fragrance
- Disease Resistance
- Foliage
- Flower Production
- Growth Habit
- Bud & Flower Form
- Opening & Finishing Color
- Stem (Cane)
- Overall Value

OK, But What Do I Look for in purchasing a Rose?

- Most look for a bloom color & form
- Fragrance????
- What is really important is:
 - Bud Eyes a sign of healthy growth
 - Purple foliage a sign of new growth
 - Clean green foliage
 - Disease Free & no die-back on the canes
 - At least 3 canes originating from the bud union



New basal breaks at the bud union Never select a single cane except on a climber





Don't Forget the Proven Winners!



Gemini



Veterans' Honor



Double Delight



Tiffany



St. Patrick



Belinda's Dream

Exciting Standard Roses







Brandy - Hey Jack - Perfect Moment

Randy Scott - Hot Princess - Dames de Chenonceau







Two Favorites







The three faces of Cherry Parfait

Photos by Philip Paul



Granada

The Knockout Rose



Beautiful
Knockout Rose
Path at Mable
Ringling Gardens

Roses for Fragrance

Hybrid Tea Roses


Chrysler Imperial – dark red – 1952 - 7.0Dolly Parton – orange red - 1984 - 7.5Double Delight – red blend – 1982 – 8.3 Fragrant Cloud – orange red – 1967 – 8.1 Granada - red blend - 1963 - 7.8Melody Parfumée – mauve – 7.7 Memorial Day – medium pink – 2004 – 7.7Mr. Lincoln – dark red – 1964 - 8.3Tiffany – pink blend – 1954 - 7.9

Note: Last number is American Rose Society Rating See "Our Favorite Roses – Fragrant Hybrid Teas" on Web Site

Remember!

- In Florida Rootstock is Important
 - We typically prefer FORTUNIANA root stock to "Own Root" or "Dr. Huey"
 - Creates Roses on Steroids
 - Fortuniana roses do not get nematodes
 - Look for the FORTUNIANA tag on the bush
 - Fortuniana is designed for a 12 month cycle

My Favorite Miniature 'Joy'



Minis and Minifloras







Nashville Music - Princess Katelyn - Cooper Shawn Sease





Bradenton-Sarasota Rose Society - Rose Information Sheet

Group: Alphabetical Listing

Name: April in Paris ®

Var: JACprize PPAF

Parentage: Pristine x New Zeland

Year: 2008 Type: Hybrid Tea

Introduced by: Jackson & Perkins

Hybridizer: Keith Zary
AOE Selection

AOE Selection ARS Rating: AARS Selection

CHARACTERISTICS:

FLOWER

Color: Cream with Pink Blush
Fragrance Intense Tea Rose Scent

Bud Form: Pointed ovoid Flower Form: High HT Center

Bloom Size: 4.5' Petal Count: 30

Notes: J&P 2008 Rose of the Year (R)

PLANT

Growth Habit: High Plant Height: 5'

Stem Length: 16 to 20

Foliage: Glossy Dark Green
Photo Credits Jackson & Perkins

Large Photo Credits

Updated: 01/15/2011



Larger image not available at this time

Sources of New Roses

Now

- Sarasota Area:
 - Farm and Garden 733 S. Beneva
 - 941-366-4954

Now

- Lakewood Ranch Area:
 - Mariposa Nursery 5020 Lorraine Road
 - 941-747-0499 Ask for: Debby Naeve

Now --Best Supply Tampa Area

- Harden's Nursery 6011 S. Dale Mabry Hwy,
 Tampa 813-839-6151 Saturday's Only 8 to 4
- West Palm Beach Area
 - Cool Roses 888 Chase Road, West Palm Beach561-684-2421 www.coolroses.com

Mail Order Or DSD in Nov or Jan

- K&M Roses
 - 1260 Chicora Road, Buckatunna, MS
 - **601-648-2908** www.k&mroses.com

There is Another Type of Rose Easier Care

A Phil Paul Term encompassing all forms of roses that are easier to care for

What makes an "Easier Care" Rose?

- Grows Well on its own
 - Minimal Irrigation (Can thrive on nature's water)
 - Drought Tolerant
 - Minimal, if any Spraying
 - □ Gets 6-8 hours of sun per day
 - Plants spaced well for maximum air flow
 - Pruning often not necessary
 - Spent blooms drop on their own
 - □ Lives well on own rootstock
 - Superior Genetics

Modern Easy Care Roses - Florida

- Altissimo
- Belinda's Dream Shrub
- Butterfly Kisses Floribunda
- Cherry Parfait
- Chrysler Imperial Hybrid Tea 7.8
- Don Juan
- Europeana
- Knock Out
- Granada

Climber

8.1

8.5

Grandiflora 7.8

Climber 8.2

Floribunda 8.6

8.3 Shrub

Hybrid Tea 7.9





Caring for Roses



Site Selection
Planting
Water & Mulch
Soil Tests



Fertilization
Protecting / Spraying / Diseases
Enjoying Roses

Selecting Your Site

- Sun is critical (6 to 8 hours a day is optimal)
- Drainage is critical
 - If the ground doesn't drain well roses will get wet feet and will not do well or may die
 - Dig a hole 2 feet X 2 feet and fill it with water
 - See how long it takes to drain (15 minutes is good)
 - If the drainage is poor, the best alternatives are:
 - Large pots
 - A raised garden
- Air Circulation is critical
 - Plant roses about 4 to 5 feet apart better circulation

Planting Your Roses

- Set the rose plant in the middle of the hole
- Make sure the ground level of the plant is level or slightly above the ground level of the bed
- Make sure the bud union is 2 to 4 inches above the soil line of the bed
- **Tamp in the mixture all around the plant**
- Set the dirt at the drip line to hold the water
- **WATER THE PLANT THOROUGHLY!**

Where is the Bud Union?



The Bud Union is the point where all the CANES emanate


Basal Breaks are new canes growing out of the Bud Union

Bud Union

Be sure this is at least 2" above any mulch and soil

Down South vs. Up North

What is a Bud Eye?



Planting Your Roses In Pots

- Make sure pot will be adequate as rose grows
- Make sure pot has drains in the bottom
- Put rocks or packing popcorn in the base
- Use Fafard's Potting Soil on the bottom and sides
- Make sure the bud union is 2 to 4" above the soil line
- Tamp in the soil
- Water immediately

Watering Your Roses

- Water your roses daily for the first week
- After the first week water the roses every other day if in the ground and daily if in pots
- Make sure each rose gets about 2 inches of precipitation a week. This equates to about 8 gallons of water a week.
- Don't water if the rain is doing it for you

A Typical Low Volume Watering System



Protecting the Roses

- Use mulch to hold moisture & to protect the shallow roots from the heat
- Use 2 to 3 inches of mulch
- Make sure the bud union is 2" above the top of the mulch

pH Notes

- Reading ranges
 - Neutral 7.0
 - Acid below 7.0
 - Alkaline above 7.0
- Roses prefer a reading of 6.5 to 6.8Slightly Acidic
- If less than 6.0, treat with Dolomite Limestone (1 Cup/Bush) every 30 days until corrected
- Sulfur is used to lower pH

Maintaining Your Roses

Fertilization

- Nitrogen (N)
 - Stem Growth
 - Leaf Growth
- Phosphorous (P)
 - Bloom size
 - Root growth
- Potassium (K)
 - Plant strength
 - Disease resistance
 - Flower color
- Minor Elements (two times a year)
- Watch for new Florida Fertilizer Laws (Low Nitrogen & Phosphorous) No Fertilizer except slow release June thru Sept.

Common Fungus & Da Bugs




Black Spot



Aphids



Coastal Thrips



Chilli Thrips









Maintaining Your Roses



Post pruning in late February

Pruning roses:

- Prune twice a year
- Late February
 - Major pruning
 - Reduce plant to ½ size
 - Contact B-SRS about the right tools & techniques
- Late Summer
 - Reduce summer overgrowth by about 1/3

Enjoying Your Roses

- Rosarians grow roses for these 3 reasons:
 - Create an enjoyable and beautiful garden
 - Produce cut roses to beautify the home or to brighten the day of others
 - Grow award winning roses and participate in local shows



Mavrik Pink Blend

Hybrid Tea Rose (2000)

Resources

- Bradenton-SarasotaRose Society
 - www.b-srs.org
- American RoseSociety
 - www.rose.org
 - www.deepsout hdistrict.org

About Roses
Growing Roses in Florida
Rose Care Refernces
<u>Disease and Pest References</u>
Pest Management Selection
Gallery of Roses
<u>⊥isting of Roses</u>
× Our Favorite Roses
× Ringling Gardens
♯ The NEW Roses
x Rose of the Month
★ AARS Selections
≭ AOE Selections
<u> Hot Topics - Alerts</u>
Our Community
<u>Events Calendar</u>
Membership Information
Officers & Committees
<u>Our Bulletin</u>
Ask A Consulting Rosarian
Our Rose Shows
Useful Links
<u>Suppliers</u>
Roses Fertilizer
Pesticides Irrigation
Who Sells This Rose
ARS & DSD Events
Local societies & Affiliates
Books and Reference Sites

Thanks for joining us today





Credits

- We appreciate the permission to use the information and many of the photos in this presentation:
 - Bradenton-Sarasota Rose Society Bulletin
 - ARS Award of Excellence Program
 - Jackson & Perkins
 - Conard-Pyle Co / Star Roses
 - Weeks Roses
 - Cool Roses
 - David Austin English Roses
 - Johnny Becnel Show Roses
 - Nor'East Miniature Roses
 - Help Me Find Roses
 - Philip Paul Photography